# Passport of Achievement Year 1



# Kirton Primary School Achieving Success Together

Welcome from Mrs Donley, Kirton Primary School Passport Officer

This is your Passport of Achievement for Year 1. You must keep this important document safe as it will accompany you all year.

This passport will become a record of your achievements as you take on some exciting challenges. You have until the end of Term 6 to complete these challenges. Should you complete them all (and have this verified in your passport), you will be awarded a Medal of Honour.

Read the challenges carefully so that you can begin planning how you will complete them. Some of the challenges can be completed at home, and some can be completed at school. You may need to ask teachers, teaching assistants, parents/carers or other family members to help you.

You do not have to complete the challenges in order; it is up to you to plan a successful journey. Check what proof you need for each challenge. You might need a stamp or sticker from your teacher, or a signature from an adult at home, or possibly a photograph or other evidence which you will need to stick in your passport.

Good luck with your Year 1 adventure. I look forward to looking through your passport at the end of the year — and maybe presenting you with a medal.

Mrs Donley Kirton Primary School Passport Officer



### Find a feather



Stick your feather here

Class Teacher's Signature	Sticker	
Date		



### Sing the alphabet







# Make a picture out of pebbles



Class Teacher's Signature	Sticker	
Date		



# Go on a bug hunt and draw a picture of a bug that you find



Class Teacher's Signature	Stamp
Data	
Date	



# Make a paper plane and fly it





Class Teacher's Signature	Sticker
Date	



### Find a shell



Class Teacher's Signature	Sticker
Date	

#### **Times Tables**

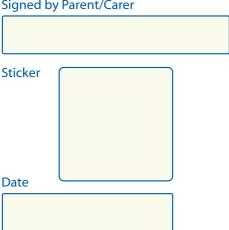




#### I am learning to count in twos.

I have practised at home and now I can count in twos.

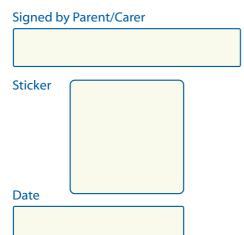
Signed by Parent/Carer

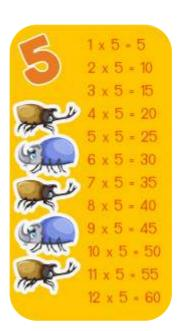




#### I am learning to count in fives.

I have practised at home and now I can count in fives.





#### **Times Tables**






#### I am learning to count in tens.

I have practised at home and now I can count in **tens**.

Signed b	y Paren	t/Carer	•	
Sticker				
Date				



### I can double and halve numbers to 10 (eg. half of 10 is 5, double 8 is 16).


Sticker

Date

الا			ובונ	3
2	+	2	=	4
3	+	3	=	6
4	+	4	=	8
5	+	5	=	10
6	+	6	=	12
7	+	7	=	14
8	+	8	=	16
9	+	9	=	18
10	+	10	=	20

# Be awarded the Star of the Week Certificate





Teacher's Signature	Stamp	
Date		



# Sing a nursery rhyme to the class





	March Street		
Name of the rhyme			
Teacher's Signature		Sticker	
Date			

#### Congratulations from Mrs Donley, Kirton Primary School Passport Officer

Signature		
Date		

## If you complete your Passport of Achievement by the end of Year 1, you will receive a medal.







